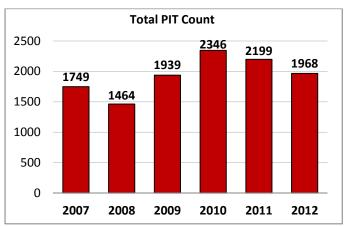
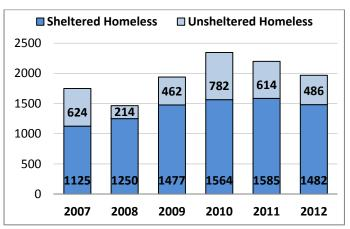
The U.S Department of Housing and Urban Development (HUD) funds local homeless assistance and prevention networks called Continuums of Care (CoCs). In addition to organizing, delivering and reporting on housing and services for people who are experiencing homelessness, CoCs are required to complete a one-night Point-In-Time (PIT) count of all homeless persons at least once every two years during the last ten days in January.

On January 25, 2012 Idaho's two Continuums of Care conducted the 8th annual statewide PIT Count. The data from this count helps determine the amount of funding awarded for homeless programs across the state, as well as to help understand the changes in trends among the homeless populations and raise public awareness of homelessness. Data from the one-night PIT count and the longitudinal data collected by the Homeless Management Information System (HMIS) are the primary sources used to measure the progress in meeting the national strategic goal of preventing and ending homelessness.

State of Idaho PIT Snapshot - All Regions





➤ Of persons who identified in 2012: 40% are in households with children; 25% are under the age of 18; 58% are male and 39% female; 18% are veterans; 22% are victims of domestic violence; 13% are chronically homeless; 25% suffer from substance abuse; and 17% from mental illness.

For the PIT count CoCs are instructed to count all adults, children in households, and unaccompanied youth who, on the night of the count, resides in one of the places described below:

- An unsheltered homeless person resides in a place not meant for human habitation. Included in this count are people in temporary tents or armory shelters, encampments, and warming centers.
- A sheltered homeless person resides in an emergency shelter, transitional housing or supportive housing for homeless persons who originally came for the streets or emergency shelters.

The PIT count's definition of homelessness does not include persons who may be staying with friends or relatives, in a hotel/motel, in a treatment facility or in jail. Persons in these circumstances are defined as precariously housed and are often characterized as being at imminent risk of becoming homeless. A total of 543 "precariously housed" individuals and households were surveyed during the unsheltered portion of the count and, although not included in the official PIT count numbers, the survey responses are included at the end of this report.

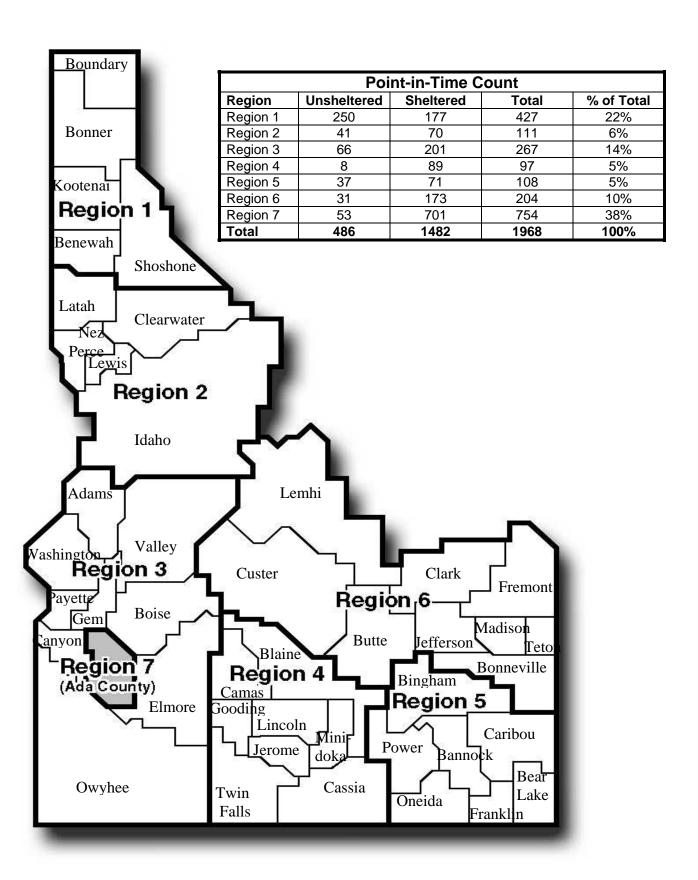
The PIT count consists of two methods to collect data. The sheltered homeless data is collected from surveys filled out by the shelters and from the Idaho HMIS database. The unsheltered homeless survey is administered by "street or known locations" and "service based" counts conducted in each region in the state and entered into HMIS.

Region_	<u>Counties</u>
Region One	Benewah, Bonner, Boundary, Kootenai, Shoshone
Region Two	Clearwater, Idaho, Latah, Lewis, Nez Perce
Region Three	Adams, Boise, Canyon, Elmore, Gem, Owyhee, Payette, Valley, Washington
Region Four	Blaine, Camas, Cassia, Gooding, Jerome, Lincoln, Minidoka, Twin Falls
Region Five	Bannock, Bear Lake, Bingham, Caribou, Franklin, Oneida, Power
Region Six	Bonneville, Butte, Clark, Custer, Fremont, Jefferson, Lemhi, Madison, Teton
Region Seven	Ada

The following report contains the results of Region One's Point-in-Time Count for the night of January 25, 2012.

Regional Point-in-Time Count Results

Regional Map with Counties



Regional Results of Sheltered and Unsheltered Individuals and Persons in Households
Information as reported in the survey forms. Not all questions had responses; blank values not reported.

**Multiple responses valid for a respondent.

Point in Time Count - January 25, 2012	State-Wide	Region 1
Homeless - Total Count		
Individuals & Persons in Adult Only Households	1175	267
Households with Children	246	52
Persons in Households with Children	793	160
Total Individuals and Persons in Households	1968	427
Sheltered Homeless		
Individuals & Persons in Adult Only Households	787	59
Households with Children	216	39
Persons in Households with Children	695	118
Total Individuals and Persons in Households	1482	177
<u>Unsheltered Homeless</u>		
Individuals & Persons in Adult Only Households	388	208
Households with Children	30	13
Persons in Households with Children	98	42
Total Individuals and Persons in Households	486	250
Gender (Total Individuals and Persons in Households)		
Total Males	1157	211
Total Females	752	180
Sheltered Homeless		
Male	858	72
Female	591	84
<u>Unsheltered Homeless</u>		
Male	299	139
Female	161	96
Age Group (Total Individuals and Persons in Households)		
62+	66	21
51 - 61	291	71
31 - 50	681	145
18 - 30	400	85
Under 18	496	100
Sheltered Homeless		
62+	41	6
51 - 61	191	26
31 - 50	497	40
18 - 30	285	30
Under 18	437	70
<u>Unsheltered Homeless</u>		
62+	25	15
51 - 61	100	45
31 - 50	184	105
18 - 30	115	55
Under 18	59	30
**Sub-Populations Demographics (Adults Only)		
Veterans	260	72
Victims of Domestic Violence	326	72

Regional Results of Sheltered and Unsheltered Individuals and Persons in Households

Regional Results of Sheltered and Unsheltered Individuals and Persons in Households			
**Sub-Populations Demographics (Adults Only)	Statewide Total	Region 1	
Sheltered Homeless			
Veterans	184	29	
Victims of Domestic Violence	265	36	
Unsheltered Homeless			
Veterans	76	43	
Victims of Domestic Violence	61	36	
Parolee or Probationer (unsheltered survey only)	80	48	
**Disabling Conditions (Adults Only)			
Substance Abuse	371	97	
Serious Mental Illness	247	70	
Serious Physical illness/disability	186	61	
Other/Prefer not to disclose	120	50	
Sheltered Homeless	-		
Substance Abuse	274	28	
Serious Mental Illness	184	31	
Serious Physical illness/disability	126	27	
Other/Prefer not to disclose	72	19	
Unsheltered Homeless	12	19	
Substance Abuse	97	60	
Serious Mental Illness	63	69	
	60	39	
Serious Physical illness/disability Other/Prefer not to disclose		34	
	48	31	
Race/Ethnicity (Total Individuals and Persons in Households)	0.1		
American Indian or Alaska Native	94	19	
Asian	7	0	
Black or African American	62	10	
Native Hawaiian or Other Pacific Islander	8	0	
White	1613	366	
Other/Multi-racial	12	3	
Hispanic/Latino	215	13	
<u>Sheltered Homeless</u>			
American Indian or Alaska Native	60	7	
Asian Black or African American	7 55	0 	
Native Hawaiian or Other Pacific Islander	8	0	
White	1226	154	
Other/Multi-racial	0	0	
Hispanic/Latino	185	7	
Unsheltered Homeless			
American Indian or Alaska Native	34	12	
Asian	0	0	
Black or African American	7	3	
Native Hawaiian or Other Pacific Islander	0	0	
White	387	212	
Other/Multi-racial	12	3	
Hispanic/Latino	30	6	

Regional Results of Sheltered and Unsheltered Chronically Homeless Individuals

Sheltered information as reported on provider survey form. Unsheltered information as reported on regional survey form. Not all surveys had responses, blank values not reported.

A Chronically Homeless Person is defined by HUD as:

• An unaccompanied homeless individual with a disabling condition, or a family with at least one adult member who has a disabling condition, who has either been continuously homeless for a year or more OR has had at least four episodes of homelessness in the past three years.

AND

• The homeless person must have been sleeping in a place not meant for human habitation (e.g. living on the streets) and/or in emergency shelter at the time of the count.

Point in Time Count - January 25, 2012	Statewide Total	Region 1
Total Sheltered and Unsheltered Chronically Homeless	252	114
Sheltered and Unsheltered Chronically Homeless Individuals	200	93
Sheltered and Unsheltered Chronically Homeless Families	20	7
Sheltered and Unsheltered Chronically Homeless Persons in Families	52	21
Total Sheltered Chronically Homeless	111	25
Sheltered Chronically Homeless Individuals	90	22
Sheltered Chronically Homeless Families	8	1
Sheltered Chronically Homeless Persons in families	21	3
Total Unsheltered Chronically Homeless	141	89
Unsheltered Chronically Homeless Individuals	110	71
Unsheltered Chronically Homeless Families	12	6
Unsheltered Chronically Homeless Persons in families	31	18

State of Idaho January 2012 Region One Point-in-Time Count Report Sheltered & Unsheltered Household Information

Statewide

Homeless Households with children	Emergency Shelter	Transitional Housing	Unsheltered	Total
Number of Households	74	142	30	246
Number of Adults	98	167	43	308
Number of Children	155	275	55	485
Total Persons	253	442	98	793
Homeless Households with only adults	Emergency Shelter	Transitional Housing	Unsheltered	Total
Number of Households	503	262	354	1119
Total Persons	510	270	382	1162
Homeless Households with only children	Emergency Shelter	Transitional Housing	Unsheltered	Total
Number of Households	7	0	6	13
Total Persons age 17 or under	7	0	6	13
Total Households and Persons	Emergency Shelter	Transitional Housing	Unsheltered	Total
Number of Households	584	404	390	1378
Total Persons	770	712	486	1968

Region 1

egion i				
Homeless Households with children	Emergency Shelter	Transitional Housing	Unsheltered	Total
Number of Households	3	36	13	52
Number of Adults	5	43	18	66
Number of Children	9	61	24	94
Total Persons	14	104	42	160
Homeless Households with only adults	Emergency Shelter	Transitional Housing	Unsheltered	Total
Number of Households	34	25	188	247
Total Persons	34	25	202	261
Homeless Households with only children	Emergency Shelter	Transitional Housing	Unsheltered	Total
Number of Households	0	0	6	6
Total Persons age 17 or under	0	0	6	6
Total Households and Persons	Emergency Shelter	Transitional Housing	Unsheltered	Total
Number of Households	37	61	207	305
Total Persons	48	129	250	427

Regional Survey Results of Unsheltered Individuals and Households (not total persons)
Information as reported in the survey forms. Not all questions had responses; blank values not reported.

**Multiple responses valid for a respondent.

Point in Time Count - January 25, 2012	Statewide Total	Region 1
Insheltered Homeless - Total Count		
Individual	338	184
Households	52	23
Total Individuals and Households	390	207
Where did you stay the night of January 25th?		
Inside (abandoned building, stairwell, farm outbuilding, etc)	156	93
Outside (street, park, rest area, campground, bridge, etc)	126	46
Vehicle (car, truck, railroad car, etc)	108	68
Other Unsheltered	0	0
ength of stay in above place		
One week or less	53	26
More than one week, but less than one month	69	34
One to three months	84	54
More than three months, but less than one year	78	43
One year or longer	94	43
ast permanent address		
Region of Survey (where they are at time of count)	195	118
Elsewhere in Idaho	91	37
Other US state	88	46
Non US location	1	0
xtent of homelessness		
1st time	108	47
2-3 times in the past 3 years	103	59
4 or more episodes in the past three years	47	28
Continuously homeless for 1 year or more	118	63
What situations caused the homelessness		
Voluntary Homelessness	26	7
Unemployment	201	98
Aged Out of Foster Care	3	1
Felony Convictions	51	36
Divorce/Family Break-Up	73	42
Domestic Violence	41	24
Housing Uninhabitable	20	6
Physical Disabilities	50	26
Mental Disabilities	77	47
Recent Move to Area	45	24
Lack of Education/job skills	69	39
Discharged from jail or institution	49	33
Bad Credit History	95	61
Evicted/Unable to Pay Rent	87	49
Unable to find affordable Housing	119	64
Medical Cost/personal Illness	38	20
Substance /Alcohol Abuse	99	72
Don't know/Refuse	14	7
Other	39	20

Regional Surveys – Unsheltered Households Information as reported in the survey forms. Not all questions had responses; blank values not reported.

Point in Time Count - January 25, 2012	State Wide	Region 1
Total Unsheltered Persons		
Total Individual Households	338	184
Total Persons in Multi-Person Households	148	66
Total Persons	486	250
Number of Household Units by Size	<u></u>	
Two Member Households	28	11
Three Member Households	14	9
Four Member Households	4	1
Five + Member Households	6	2
Total Household Units	52	23
Number of Persons in Multi-Person Households		
Two Member Households Persons	56	22
Three Member Households Persons	42	27
Four Member Households Persons	16	4
Five + Member Households Persons	34	13
Total Persons in Households Persons	148	66
Average Family Size	2.85	2.87
Gender of Head of Household in Multi-Person Households		
Male	22	11
Female	27	11
Age of Head of Household in Multi-Person Households	<u></u>	
62+	2	2
51 - 61	9	1
31 - 50	24	14
18 - 30	17	6
Under 18	0	0

Regional Surveys – Precariously Housed

Numbers based on actual regional survey responses for precariously housed individuals and households
Information as reported in the survey forms. Not all questions had responses; blank values not reported. **Multiple responses valid for a respondent.

Point in Time Count - January 25, 2012	State Wide	Region 1
Individuals and Household Units		
Individual	373	176
Household Unit (Not Persons)	170	64
Total Responses	543	240
Total Persons		
Individual	373	176
Persons in Household Units	542	210
Total Persons	915	386
Number of Households Units by Family Size		
Two Member Households	68	22
Three Member Households	38	17
Four Member Households	31	10
Five + Member Households	33	15
Total Households Units	170	64
Number of Persons in Households		
Two Member Households Persons	136	44
Three Member Households Persons	114	51
Four Member Households Persons	124	40
Five + Member Households Persons	168	75
Total Persons in Households	542	210
Average Family Size	3.19	3.28
Gender (# of Individuals and Persons in Households)	1	
Male	475	200
Female	404	175
Total Responses	879	375
Age (# of Individuals and Persons in Households)	, 0.0	0.0
62+	29	18
51 - 61	85	36
31 - 50	297	127
18 - 30	258	120
Under 18	231	84
Total Responses	900	385
Race/Ethnicity (Total Individuals and Persons in Households)	555	
American Indian or Alaska Native	35	8
Asian	3	0
Black or African American	24	12
Native Hawaiian or Other Pacific Islander	7	4
White	710	336
Other - Multi-racial	8	3
Total Responses	787	363
Ethnicity - Hispanic	115	14
**Disabling Conditions (Adults only)		
Substance Use Disorder	140	78
Serious Mental Illness	93	47
Serious Physical illness/disability	55	22
Other/Prefer Not to Disclose	84	38

Regional Surveys – Precariously Housed

Paint in Time Count Language 05, 0040		4
Point in Time Count - January 25, 2012	State Wide	1
**Sub-Populations (Adults only)	1	
Veteran	58	33
Parolee or Probationer	138	62
Domestic Violence	93	34
Where did you stay the night of January 25 th ?		
Precariously Housed		
Hospital/Medical Facility	9	1
Substance abuse treatment facility or detox center	18	12
Jail, prison or juvenile detention facility	81	25
Your room, apartment or house you own or rent	18	12
Staying in room,apt,house owned/rented by family/friends	369	168
Hotel or Motel paid without emergency shelter vouchers	40	15
Other	8	7
Length of stay in above place		
One Week or Less	61	19
More than one week, but less than one month	90	31
One to three Months	160	77
More than three months, but less than one year	128	68
One year or longer	89	38
Total Responses	528	233
Extent of Homelessness		
1st Time	210	83
2-3 times in the past 3 years	184	93
4 or more episodes in the past three years	42	26
Continuously homeless for 1 year or more	65	19
Total Responses	501	221
Last Permanent Address		
Region of Survey	271	127
Elsewhere in Idaho	163	70
Other US State	79	31
Non US location	2	0
Total Responses	515	228
**What situations caused the homelessness		
Voluntary Homelessness	21	9
Unemployment	299	144
Aged out of Foster Care	6	3
Felony Convictions	79	46
Divorce/Family Break-up	130	57
Domestic Violence	57	19
Housing Uninhabitable	28	13
Physical Disabilities	48	22
Mental Disabilities	95	58
Recent Move to Area	47	13
Lack of Education/job skills	103	52
Discharged from Jail or Institution	62	39
Bad Credit History	101	57
Evicted/Unable to Pay Rent	114	53
Unable to Find Affordable Housing	191	91
Medical Cost/personal illness	43	12
Substance/Alcohol Abuse	138	80
Don't Know Refused	26	3
Other	41	11